# HxO8 SERIES & H7O1

#### VERIS INDUSTRIES

•Hawkeye™

# Current Switches: Adjustable Trip Point

Detect Belt Loss, Coupling Shear, And Mechanical Failure

# DESCRIPTION

**Hx08 Series and H701** adjustable current switches offer high performance, with a wide array of amperage range options. These products can accurately detect belt loss, coupling shear, or other mechanical failure on loads from 1/5 to 100 HP.

# APPLICATIONS

- Detecting belt loss, coupling shear, and mechanical failure
- Verifying lighting circuit and other electrical service run times
- Monitoring status of industrial process equipment
- Monitoring status of critical motors (compressor, fuel, etc.)



Now you can easily detect when drive belts slip, break, or pump couplings shear. In fact, a typical HVAC motor that loses its load has a reduction of current draw of up to 50%. That's why our sensors are the industry standard for status.

#### **FEATURES**

- High performance devices in split- and solid-core housings
- Adjustable trip point...precise current trip point setting
- Minimum trip point as low as 0.5A (H608)...eliminates the need for multiple wraps of the conductor through the sensor even on loads as small as 1/5 HP
- Small size...fits easily inside small enclosures
- Self-gripping iris on the split-core housing for easy installation
- Status LEDs available for easy setup and local indication
- Bracket on H908 can be installed in three different configurations...installation flexibility in tight spaces
- 1 Amp status output...increased application flexibility
- All devices are 100% solid state for high reliability and polarity insensitive for trouble-free installation, with a 5-year warranty





SPECIFICATIONS 5 Year	
Sensor Power	Induced from monitored conductor
Insulation Class	600VAC RMS (UL), 300VAC RMS (CE)
Frequency Range	50/60 Hz
Temperature Range	-15° to 60°C (5° to 140°F)
Humidity Range	10-90% RH, non-condensing
Hysteresis	10% (typical)
Terminal Block Maximum Wire Size	14 AWG (16 AWG for H308)
Terminal Block Torque (nominal)	4 in-lbs (7 in-lbs for H308)

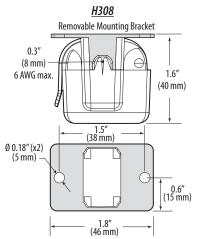
UL 508 open device listing; CE: EN61010-1:2001-02, CAT III, deg. 2, basic insulation Do not use the LED status indicators as evidence of applied voltage.



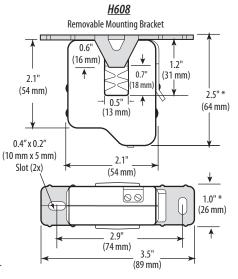
HQ0001754.A 01121

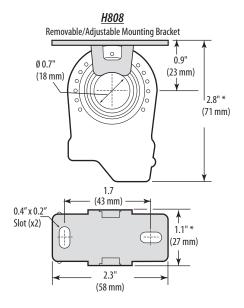


#### **DIMENSIONAL DRAWINGS**

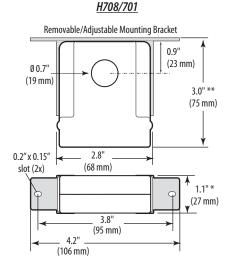


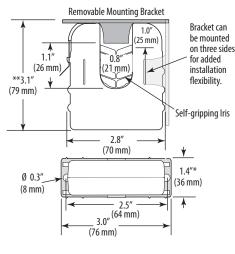
\* Terminal block may extend up to 1/8" over the height dimensions shown.





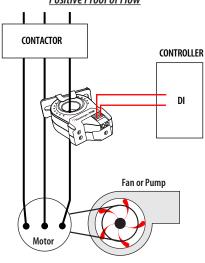
# **APPLICATION/WIRING DIAGRAM**





H908

#### Monitoring Fan /Pump Motors for Positive Proof of Flow



1

AV02

# 



MODEL	AMPERAGE RANGE	STATUS OUTPUT (max.)	MIN. TRIP POINT	HOUSING	STATUS LED	UL	CE	RoHS
H308	0.75 - 50A	N.O. 1.0A@30VAC/DC	0.75A or less	Split-Core			• <sup>2</sup>	
H608	0.5 - 175A		0.5A or less	Split-Core		• 1		
H701	1 - 135A		1.0A or less	Solid-Core				
H708	1 - 135A		1.0A or less	Solid-Core				
H808	0.75 - 50A		0.75A or less	Solid-Core				
H908	2.5 - 135A		2.5A or less	Split-Core				

For high voltage outputs, see page 26.

# ACCESSORIES

DIN Rail Clip Set (AH01, AH27) DIN Rail (AV01) and DIN Stop Clip (AV02)



<sup>1</sup> Listed for use on 75°C insulated conductors.